RENESAS BCR16CM-12LA

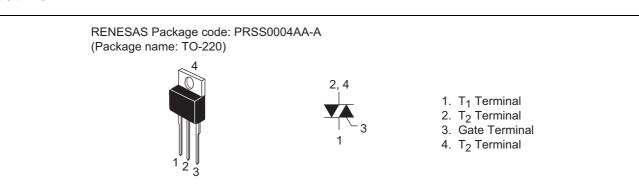
Triac Medium Power Use

> REJ03G0298-0300 Rev.3.00 Nov 30, 2007

Features

- I_{T (RMS)} : 16 A
- V_{DRM}: 600 V
- I_{FGTI} , I_{RGTI} , $I_{RGT III}$: 30 mA (20 mA)^{Note6}

Outline



Non-Insulated Type

Planar Passivation Type

Applications

Contactless AC switch, light dimmer, electronic flasher unit, control of household equipment such as TV sets, stereo systems, refrigerator, washing machine, infrared kotatsu, carpet, electric fan, solenoid driver, small motor control, copying machine, electric tool, electric heater control, and other general purpose control applications

Maximum Ratings

Parameter	Symbol	Voltage class	Unit	
Falanielei	Symbol	12		
Repetitive peak off-state voltage ^{Note1}	V _{DRM}	600	V	
Non-repetitive peak off-state voltage ^{Note1}	V _{DSM}	720	V	

BCR16CM-12LA

Parameter	Symbol	Ratings	Unit	Conditions		
RMS on-state current	I _{T (RMS)}	16	A	Commercial frequency, sine full wave 360° conduction, Tc = $100^{\circ}C^{Note3}$		
Surge on-state current	I _{TSM}	170	A	60Hz sinewave 1 full cycle, peak valu non-repetitive		
I ² t for fusing	l ² t	121	A ² s	Value corresponding to 1 cycle of half wave 60Hz, surge on-state current		
Peak gate power dissipation	P _{GM}	5.0	W			
Average gate power dissipation	P _{G (AV)}	0.5	W			
Peak gate voltage	V _{GM}	10	V			
Peak gate current	I _{GM}	2	А			
Junction temperature	Tj	- 40 to +125	°C			
Storage temperature	Tstg	- 40 to +125	°C			
Mass	_	2.0	g	Typical value		

Notes: 1. Gate open.

Electrical Characteristics

Parameter		Symbol	Min.	Тур.	Max.	Unit	Test conditions
Repetitive peak off-state current		I _{DRM}	_	_	2.0	mA	Tj = 125°C, V _{DRM} applied
On-state voltage		V _{TM}	_	—	1.5	V	Tc = 25° C, I _{TM} = 25 A, Instantaneous measurement
Gate trigger voltage ^{Note2}	Ι	V_{FGTI}			1.5	V	$Tj = 25^{\circ}C, V_D = 6 V, R_L = 6 \Omega,$
	II	V _{RGTI}	_	_	1.5	V	R _G = 330 Ω
	III	V _{RGTIII}	_	_	1.5	V	
Gate trigger current ^{Note2}	Ι	I _{FGTI}			30 ^{Note6}	mA	$Tj = 25^{\circ}C, V_D = 6 V, R_L = 6 \Omega,$
	II	I _{RGTI}	_	_	30 ^{Note6}	mA	R _G = 330 Ω
	III	I _{RGTIII}	_	—	30 ^{Note6}	mA	
Gate non-trigger voltage	•	V_{GD}	0.2	_		V	$Tj = 125^{\circ}C, V_D = 1/2 V_{DRM}$
Thermal resistance		R _{th (j-c)}	_	_	1.4	°C/W	Junction to case ^{Note3 Note4}
Critical-rate of rise of off-state commutating voltage ^{Note5}		(dv/dt)c	10		—	V/µs	Tj = 125°C

Notes: 2. Measurement using the gate trigger characteristics measurement circuit.

3. Case temperature is measured at the $T_2 \mbox{ tab } 1.5\mbox{ mm}$ away from the molded case.

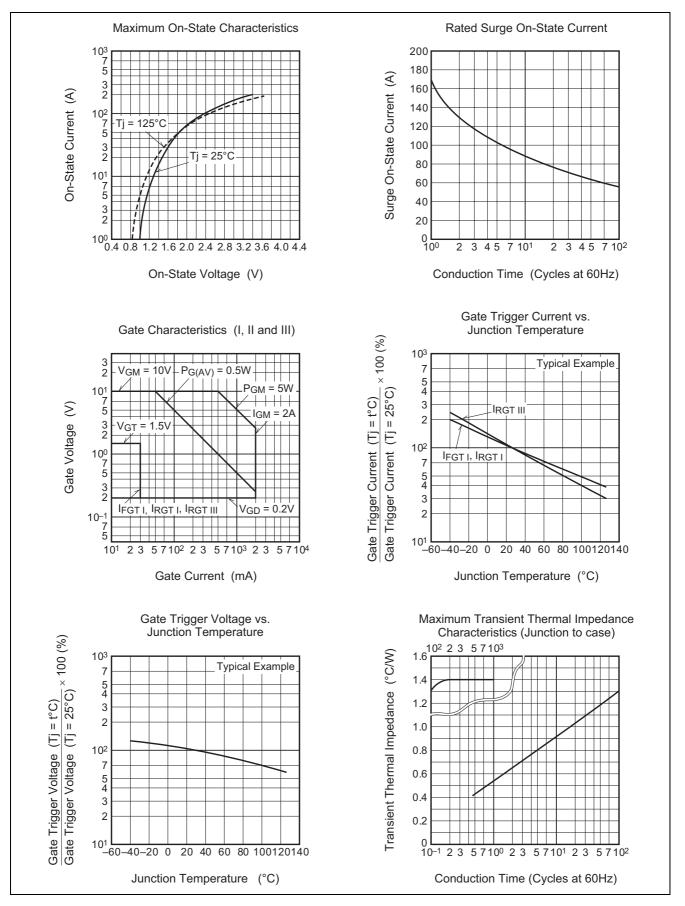
4. The contact thermal resistance $R_{th\,(c\text{-}f)}$ in case of greasing is 1.0°C/W.

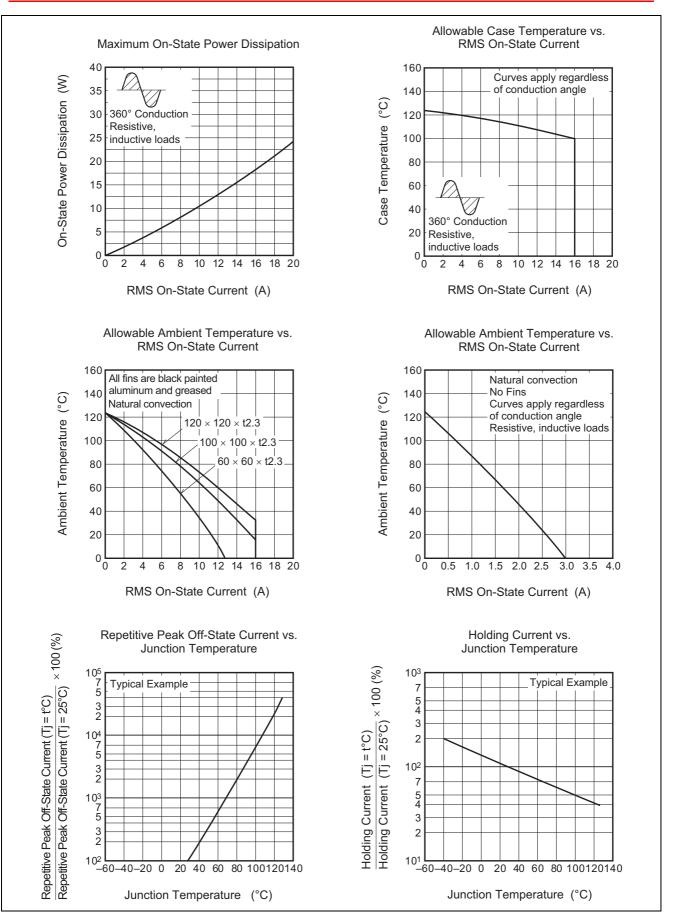
5. Test conditions of the critical-rate of rise of off-state commutating voltage is shown in the table below.

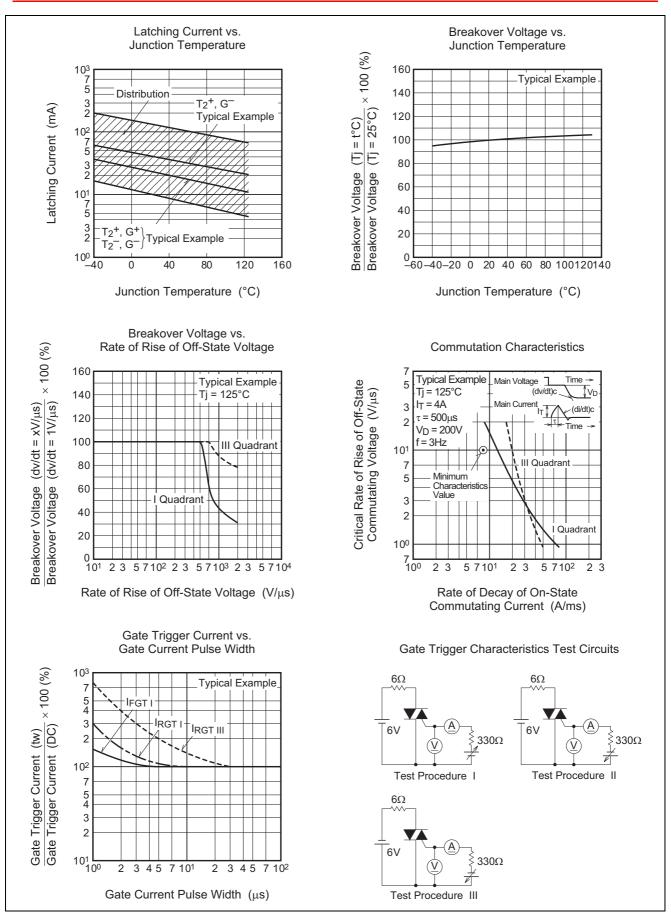
6. High sensitivity (I_{GT} \leq 20 mA) is also available. (I_{GT} item: 1)

Test conditions	Commutating voltage and current waveforms (inductive load)		
1. Junction temperature Tj = 125°C	Supply Voltage → Time		
 Rate of decay of on-state commutating current (di/dt)c = - 8.0 A/ms 	Main Current → Time		
3. Peak off-state voltage V _D = 400 V	Main VoltageTime (dv/dt)c V _D		

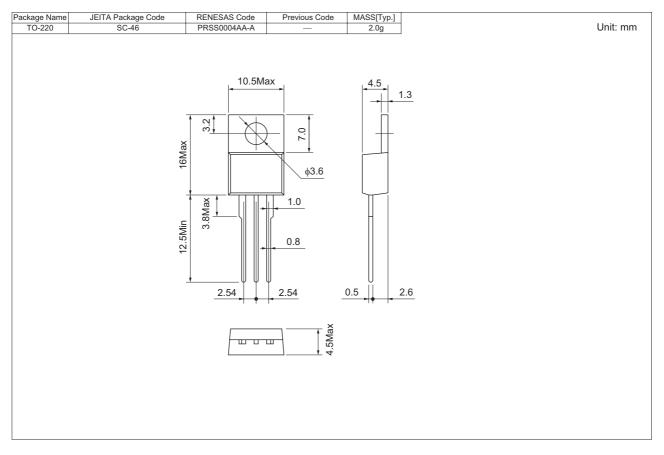
Performance Curves







Package Dimensions



Order Code

Lead form	Standard packing	Quantity	Standard order code	Standard order code example
Straight type	Vinyl sack	100	Type name	BCR16CM-12LA
Lead form	Plastic Magazine (Tube)	50	Type name – Lead forming code	BCR16CM-12LA-A8

Note : Please confirm the specification about the shipping in detail.

RenesasTechnology Corp. sales Strategic Planning Div. Nippon Bldg., 2-6-2, Ohte-machi, Chiyoda-ku, Tokyo 100-0004, Japan

- Benesas lechnology Corp. sales Strategic Planning Div. Nippon Bldg., 2-6-2, Ohte-machi, Chiyoda-ku, Tokyo 100-0004, Japan
 Pines
 This document is provided for reference purposes only so that Renesas customers may select the appropriate Renesas products for their use. Renesas neither makes warranties or representations with respect to the accuracy or completeness of the information in this document.
 But not infinited to, product data. diagrams, charts, programs, algorithms, and application scuch as the development of weapons of mass and regulations, and proceedures required by such laws and regulation.
 All information in this document, included in this document for the purpose of military application scuch as the development of weapons of mass and regulations, and proceedures required by such laws and regulations.
 All information included in this document such as product data, diagrams, charts, programs, algorithms, and application carcuit examples, is current as of the date this document, when exporting the products or the technology described herein, you should follow the applicable export control laws and regulations, and proceedures required by such laws and regulations.
 Renesas has used reasonable care in compiling the information in this document, but Renesas assumes no liability whattowere for any damages incurred as a fast used in this document, but Renesas assumes no liability whattowere of neitary application states are the explorability of the total system before deciding about the applicability or otherwise in systems the failue on malfunction of which may cause a direct threads for the purpose, leave and mediation in the date this document. Jou should evaluate the information in link document to use and regulations.
 When using or otherwise regulations in the information in this document. Dut Renesas as subletion data and applications and regulations and regulations and regulations.
 When using or otherwise regulation the



RENESAS SALES OFFICES

Refer to "http://www.renesas.com/en/network" for the latest and detailed information.

Renesas Technology America, Inc.

450 Holger Way, San Jose, CA 95134-1368, U.S.A Tel: <1> (408) 382-7500, Fax: <1> (408) 382-7501

Renesas Technology Europe Limited Dukes Meadow, Millboard Road, Bourne End, Buckinghamshire, SL8 5FH, U.K. Tel: <44> (1628) 585-100, Fax: <44> (1628) 585-900

Renesas Technology (Shanghai) Co., Ltd. Unit 204, 205, AZIACenter, No.1233 Lujiazui Ring Rd, Pudong District, Shanghai, China 200120 Tel: <86> (21) 5877-1818, Fax: <86> (21) 6887-7858/7898

Renesas Technology Hong Kong Ltd. 7th Floor, North Tower, World Finance Centre, Harbour City, Canton Road, Tsimshatsui, Kowloon, Hong Kong Tel: <852> 2265-6688, Fax: <852> 2377-3473

Renesas Technology Taiwan Co., Ltd. 10th Floor, No.99, Fushing North Road, Taipei, Taiwan Tel: <886> (2) 2715-2888, Fax: <886> (2) 3518-3399

Renesas Technology Singapore Pte. Ltd.

1 Harbour Front Avenue, #06-10, Keppel Bay Tower, Singapore 098632 Tel: <65> 6213-0200, Fax: <65> 6278-8001

Renesas Technology Korea Co., Ltd. Kukje Center Bldg. 18th Fl., 191, 2-ka, Hangang-ro, Yongsan-ku, Seoul 140-702, Korea Tel: <82> (2) 796-3115, Fax: <82> (2) 796-2145

Renesas Technology Malaysia Sdn. Bhd Unit 906, Block B, Menara Amcorp, Amcorp Trade Centre, No.18, Jln Persiaran Barat, 46050 Petaling Jaya, Selangor Darul Ehsan, Malaysia Tel: <603> 7955-9390, Fax: <603> 7955-9510

http://www.renesas.com